# Crystal and steel side panels





# Steel side panel in epoxy finish for perfect volume management

#### **Benefits for the industry**

• Two standard dimensions 450, 500 mm

- · Reversible left/right for less references
- Easy clip-over on railing tube and magnetic retention on the bottom
- Doesn't interfere with front adjustment and self-adapts in height
- Design customisable on request

#### Benefits for the consumer

• Three metal finishes matching perfectly the drawer

- finish: Polar White, Silver Champagne and Grey
- Excellent side retention in high drawer applications

#### Crystal side panel for elegant space management

#### Benefits for the industry

- Two standard dimensions 450, 500 mm
- Very quick assembly slide-in fixing on the back and fixing bracket on the front
- Compatible with standard railing
- Doesn't interfere with front adjustment and self-adapts
- in heightDesign customisable on request

#### **Benefits for the consumer**

- Confers a high end look to the whole space
- Excellent side retention in high drawer applications
- Matches the look and feel of the DolceVita innerware

range

• Safety glass for high security

#### Code

58.SXM0.\*\*.45.00000

\_\_\_\_\_

# 58.SXM0.\*\*.50.00000

\*\* colour codes: F1 = Polar White / S6 = Silver Champagne / A6 = Grey.

Each pack contains 10 steel side panels.

This product needs the use of the H180 back panel (page 20-23) and the railing tubes (page 24-25).

Set of steel side panel 450

Set of steel side panel 500

58.SXV•.**.45.00000	Set of crystal side panel 450	5 sets
58.SXV•.**.50.00000	Set of crystal side panel 500	5 sets

\*\* brackets colour codes: F1 = Polar White / S6 = Silver Champagne.

• crystal colours: C = crystal clear / M = crystal opaque / A = crystal ArtLine.

Other colours and ArtLine prints on request.

Each pack contains 5 left and 5 right crystal side panels with front brackets included.

Description

This product needs the use of the H180 back panel (page 20-23) and the railing tubes (page 24-25).



Steel side panel

Packing

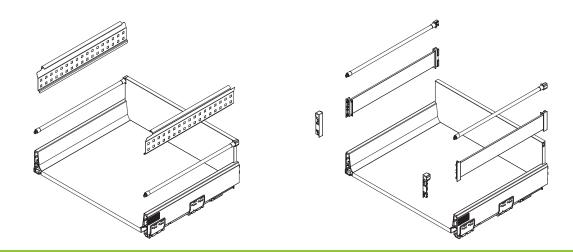
5 sets

5 sets



Transparent crystal panel






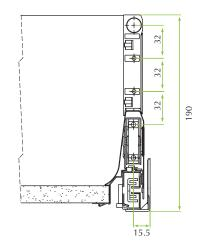
### Steel side panel

				L									
		 	 	 	 	 	 				7	96	
												6	
	]	 											
		 		ing and a second se Second second second Second second	15.5								

Drawer depth	L						
450	429.5						
500	475.5						

## Crystal side panel





Drawer depth	L						
450	447						
500	497						

Values given in mm